Platts | CERAWeek | Chemical Week

**S&P Global** Commodity Insights

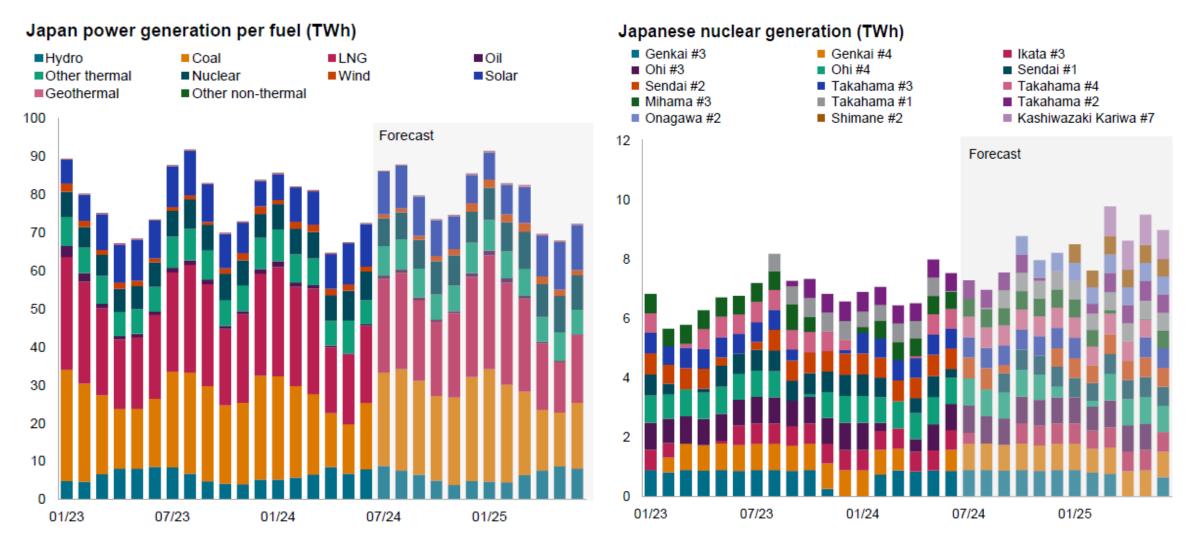
### Securing Energy by Responding to Climate Change

Christopher Elsner, Director, Executive Briefings

October 21, 2024

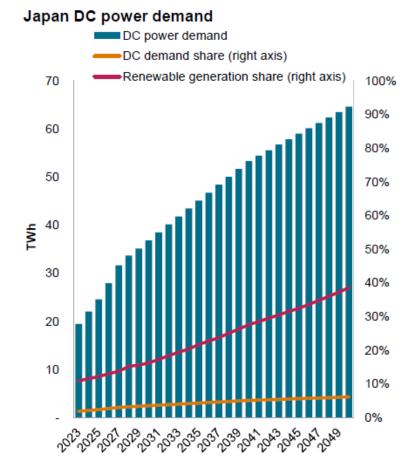


The pace and location of returning nuclear generation will largely dictate the marginal amount of thermal in the power stack, yet gas and coal remain prominent



**S&P Global** Commodity Insights

# Power demand from data centers will buoy overall decline from other sectors, while geographical concentration will make sourcing renewables a challenge



### What is the government's latest forecast and local policy trend on DC development?

- Japan does not have a specific DC capacity target, but government projections indicate that peak power demand from DCs will increase by 4 GW from 2023 to 2030, with consumption reaching 50 TWh by 2030. Long-term estimates place DC power demand at under 100 TWh by 2050, or 10% of national demand.
- Japan has strict data protection and privacy regulations, including the requirement for certain sensitive data to be stored within the country. This creates demand for domestic data centers to meet regulatory compliance and ensure data localization, especially for sectors such as finance, healthcare and government services.

### How will DC impact power demand?

- DC will become a key growth point of power demand, helping to counter declines from other sectors.
- However, even with DC factored in, Japan's overall power demand will likely remain flat or only slightly higher than
  its current level by 2050, as incremental DC demand will be largely offset by reductions in other sectors.

### How will DC impact power supply?

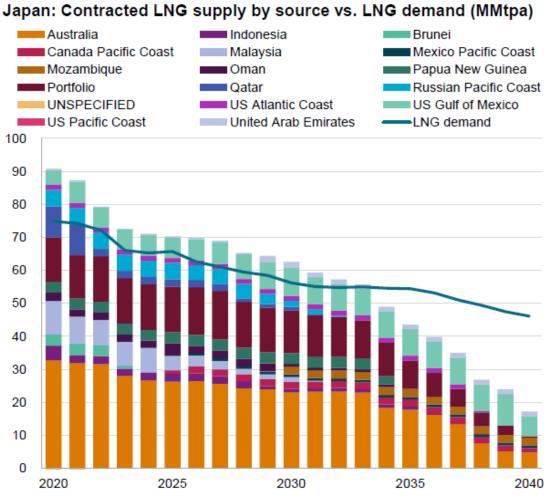
While diversification of DC locations is encouraged, most new DCs remain clustered around Tokyo and Kansai. This
will put additional pressure on local grids, particularly in the Greater Tokyo region, which is already running on
single-digit reserve margins during peak times. Although nuclear restarts in various regions will help to fill part of the
gap and boost supply availability in Tokyo, new LNG-fueled CCGTs will still be needed to meet most of this
upcoming demand. In addition, the local distribution infrastructure will need to be upgraded and expanded to
accommodate new DC connections, particularly in concentrated clusters such as the Inzai city.

### Will there be enough green power to meet DC demand?

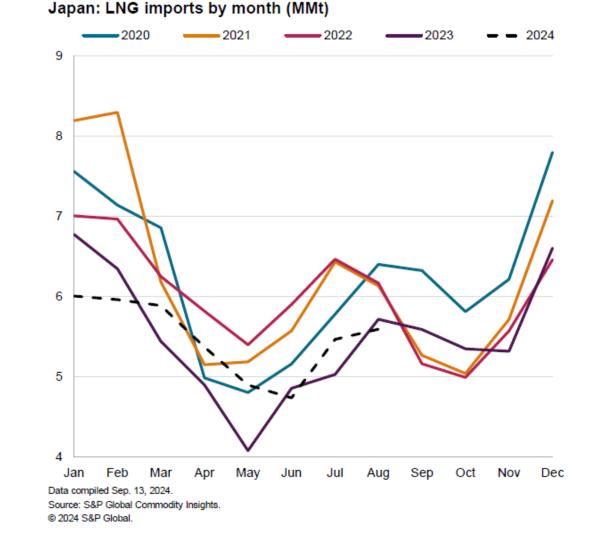
Japan is expected to add an average of 5 GW of solar and wind capacity every year from now to 2050, which
should be able to inject enough green power into the generation mix from a volume perspective. However, not all of
this green power can be easily accessible by DCs owing to locational and timing mismatch, as well as the additional
complexities and costs involved with direct procurement of green power.

Data compiled: September 2024. Source: S&P Global Commodity Insights.

## The US will play a leading role in supplying Japan with natural gas as progress towards decarbonizing the electric grid – while maintaining reliability – advances

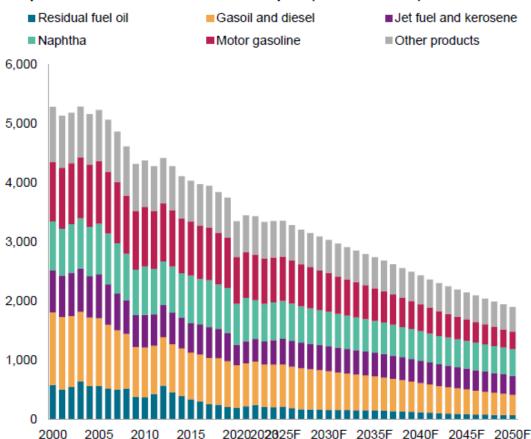


Data compiled Sep. 10, 2024. Source: S&P Global Commodity Insights. © 2024 S&P Global.

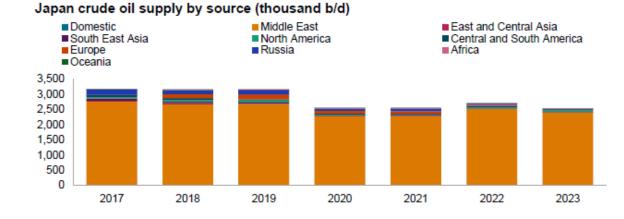


### **S&P Global** Commodity Insights

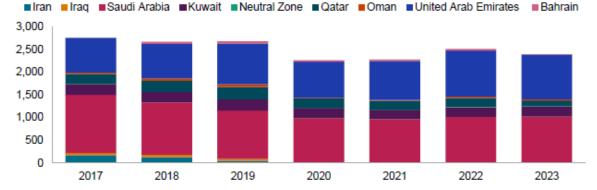
One area that could see growing trade between Japan and the US is in crude and refined product imports, potentially giving way to hydrogen on the margin



### Oil product demand forecasts — Japan (thousand b/d)



#### Japan Middle Eastern crude oil imports by source (thousand b/d)



S&P Global Commodity Insights © 2024 by S&P Global Inc. All rights reserved.

S&P Global, the S&P Global logo, S&P Global Commodity Insights, and Platts are trademarks of S&P Global Inc. Permission for any commercial use of these trademarks must be obtained in writing from S&P Global Inc.

You may view or otherwise use the information, prices, indices, assessments and other related information, graphs, tables and images ("Data") in this publication only for your personal use or, if you or your company has a license for the Data from S&P Global Commodity Insights and you are an authorized user, for your company's internal business use only. You may not publish, reproduce, extract, distribute, retransmit, resell, create any derivative work from and/or otherwise provide access to the Data or any portion thereof to any person (either within or outside your company, including as part of or via any internal electronic system or intranet), firm or entity, including any subsidiary, parent, or other entity that is affiliated with your company, without S&P Global Commodity Insights' prior written consent or as otherwise authorized under license from S&P Global Commodity Insights. Any use or distribution of the Data beyond the express uses authorized in this paragraph above is subject to the payment of additional fees to S&P Global Commodity Insights.

S&P Global Commodity Insights, its affiliates and all of their third-party licensors disclaim any and all warranties, express or implied, including, but not limited to, any warranties of merchantability or fitness for a particular purpose or use as to the Data, or the results obtained by its use or as to the performance thereof. Data in this publication includes independent and verifiable data collected from actual market participants. Any user of the Data should not rely on any information and/or assessment contained therein in making any investment, trading, risk management or other decision. S&P Global Commodity Insights, its affiliates and their third-party licensors do not guarantee the adequacy, accuracy, timeliness and/or completeness of the Data or any component thereof or any communications (whether written, oral, electronic or in other format), and shall not be subject to any damages or liability, including but not limited to any indirect, special, incidental, punitive or consequential damages (including but not limited to, loss of profits, trading losses and loss of goodwill).

ICE index data and NYMEX futures data used herein are provided under S&P Global Commodity Insights' commercial licensing agreements with ICE and with NYMEX. You acknowledge that the ICE index data and NYMEX futures data herein are confidential and are proprietary trade secrets and data of ICE and NYMEX or its licensors/suppliers, and you shall use best efforts to prevent the unauthorized publication, disclosure or copying of the ICE index data and/or NYMEX futures data.

Permission is granted for those registered with the Copyright Clearance Center (CCC) to copy material herein for internal reference or personal use only, provided that appropriate payment is made to the CCC, 222 Rosewood Drive, Danvers, MA 01923, phone +1-978-750-8400. Reproduction in any other form, or for any other purpose, is forbidden without the express prior permission of S&P Global Inc. For article reprints contact: The YGS Group, phone +1-717-505-9701 x105 (800-501-9571 from the U.S.). For all other queries or requests pursuant to this notice, please contact S&P Global Inc. via email at ci.support@spglobal.com.